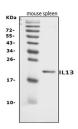





## **Product Datasheet**

## II13 Antibody (orb865417)

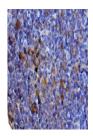
Description	II13 Antibody
Species/Host	Rabbit
Reactivity	Mouse, Rat
Conjugation	Unconjugated
Tested Applications	ELISA, IHC, WB
Immunogen	E.coli-derived mouse II13 recombinant protein (Position: P22- F131).
Form/Appearance	Lyophilized
Concentration	Adding 0.2 ml of distilled water will yield a concentration of 500 $\mu$ g/ml.
Storage	At -20°C for one year from date of receipt. After reconstitution, at 4°C for one month. It can also be aliquotted and stored frozen at -20°C for six months. Avoid repeated freezing and thawing.
Note	For research use only
Application notes	Tested Species: In-house tested species with positive results. Other applications have not been tested. Optimal dilutions should be determined by end users. Adding 0.2 ml of distilled water will yield a concentration of 500 μg/ml.
lsotype	Rabbit IgG
Clonality	Polyclonal
MW	19 kDa
Uniprot ID	P20109
Dilution Range	Western blot, 0.25-0.5 μg/ml, Mouse Immunohistochemistry(Paraffin-embedded Section), 2-5 μg/ml, Mouse, Rat Direct ELISA, 0.1-0.5 μg/ml, Mouse
Expiration Date	12 months from date of receipt.



Western blot analysis of II13 using anti...



IHC analysis of II13 using anti-II13 ant...



IHC analysis of II13 using anti-II13 ant...

## Biorbyt Ltd.

7 Signet Court, Swann's Road, Cambridge, CB5 8LA, United Kingdom Email: info@biorbyt.com | Phone: +44 (0) 1223 859-353 | Fax: +44 (0)1223 280 240

## Bior<u>byt LLC</u>

68 TW Alexander Drive<br>Research Triangle Park<br>Durham, North Carolina<br>27709. United States Email: **info@biorbyt.com** | Phone: **+1 (415) 906-5211** | Fax: +1 (415) 651-8558